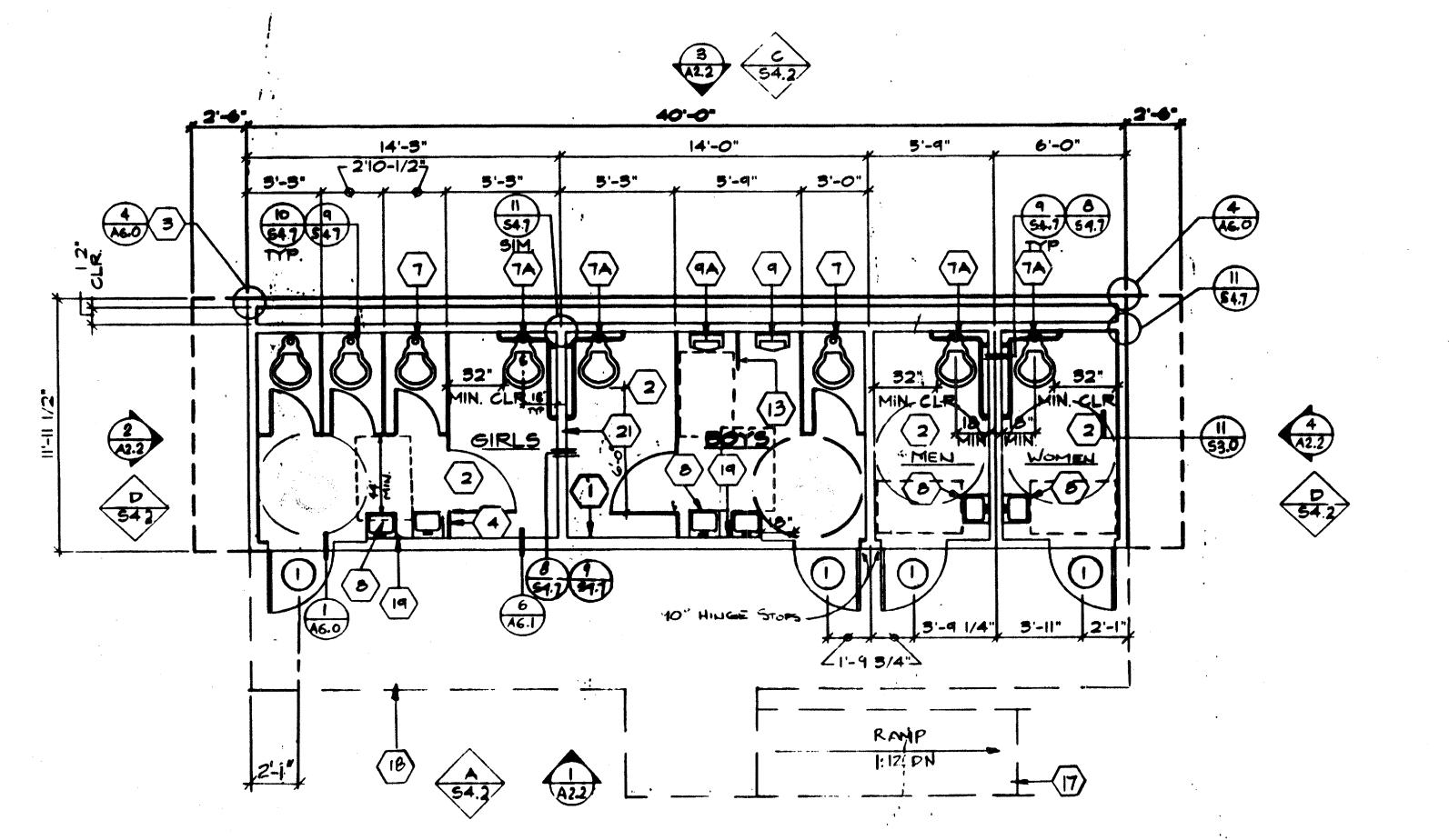


ROOF PLAN

SCALE 1/4" = 1'-0"



FLOOR PLAN OPTION "C"

SCALE 1/4" = 1'-0"

STRUCTURAL SAFETY



JOB * A-154-46

JOBN 2724 # 2818-C ANAHEM UHSD. (CLASS LEASING)

@ MODTECH INC. 1995 4012-081

CLLS. 036

(3) TOILET TYP. HANDICAP TOILET TYP. LAVATORY TYP. URINAL TYP. HANDICAP URINAL DOWNSPOUT (26 GA. TYP) CONTINUOUS GUTTER (26 GA.) 26 GA. MIN. INTERLOCKING ROOF PANELS OVER 5/4" CDX PLYWOOD OVER AGUA BAR 15 (MHI) ROOFING UNDERLAYMENT RADCO LISTING \$1104 (22 GA. ROOF PANELS OPTIONAL) SEE ROOF FRAMING SHEET PRIVACY SCREEN BEAM . SIDEWALL

KEY NOTES

PARTITIONS

4

(15)

1/2" GYP. BD. OR 5/8"

TYPICAL INTERIOR FINISH, I/8" MARLITE OVER

METAL TAG ON ALL MODULES MECHANICALLY

ATTACHED TO REAR EXTERIOR OF BUILDING.

SHOW D.S.A. APPLICATION NUMBER, MANUFAC-

MARLITE FLAME SPREAD CLASS 5

RUBBER INTEGRAL COVED BASE

TURER'S NAME AND SERIAL NUMBER

FINISH FLOORING, SHEET VINYL WITH 6"


Line of Ramp/Landing (See RI.O & R2.0)

Line of Landing (SEE RS.0)


SOAP DISPENSER (N.I.C.)

RIDGE LINE (TYP.)

INTERIOR PARTION WALL



BUILDING HOUSING GROUP E OCCUPANCIES SHALL HAVE ROOF COVERINGS AS SPECIFIED IN TABLE 15A. CBC. CLASS A 15e/11/98





STRUCTURAL

